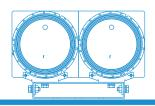
MODULAR LED FLOODLIGHT





LF60 2 SERIES







Key Features

- Triac dimming compatible (220V-240VAC & 100V-120VAC only)
- Designed with reliable AC driver on board to enhance the service life
- Rapid heat-dispensing design to prolong lamp life and optimise lumen output
- Long service life of 100,000 hours @ 50°C (Ta)
- Compact and lightweight design
- Interchangeable module
- Safety, EMC and IEC compliance





Application

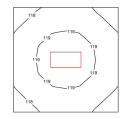
Decks, Marinas, Docks, Ports, Warehouses

Material

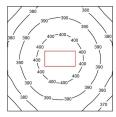
Marine grade aluminium alloy with powder coating, comes with 4mm tempered glass front cover

Weight

3.5Kg

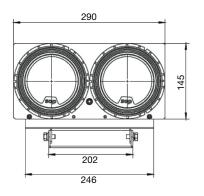


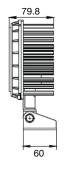


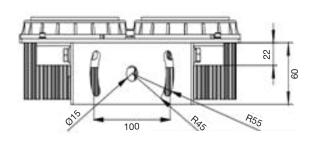


Narrow beam model: Average Lux : 389lx Mounting Height : 5 Meters Measurement Area : 1m²

[mm]







TECHNICAL SPECIFICATIONS



Ideal Replacement:







| BH Code | Туре | Main Voltage | Power | ССТ | Beam Angle | Ambient Temp (Ta) | System Lumen |
|--------------|---------|----------------|-------|-------|---------------|----------------------|-----------------|
| LF60F025KA22 | LF60F02 | 220V - 240V AC | 112W | 5000K | 115° | -40°C ~ +50°C | 11000lm |
| LF60N025KA22 | LF60N02 | 220V - 240V AC | 112W | 5000K | 45° | -40°C ~ +50°C | 10800lm |
| LF60F025KA11 | LF60F02 | 100V - 120V AC | 112W | 5000K | 105° | -40°C ~ +50°C | 9000lm |
| LF60N025KA11 | LF60N02 | 100V - 120V AC | 112W | 5000K | 45° | -40°C ~ +50°C | 9000lm |
| LF60F025KD24 | LF60F02 | 24V DC | 112W | 5000K | 130° | -40°C ~ +50°C | 9800lm |
| LF60N025KD24 | LF60N02 | 24V DC | 112W | 5000K | 35° | -40°C ~ +50°C | 9200lm |

Also available in other CCT and beam angle upon request.

